DDoS Clearing House: setup and updates

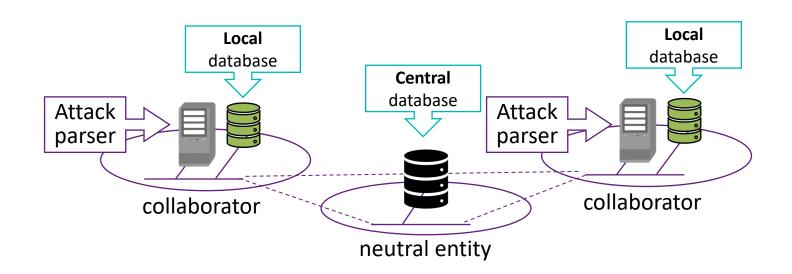
dr. João M. Ceron - Dutch ISPs Plenary (NBIP)



DDoS Clearing House Concept

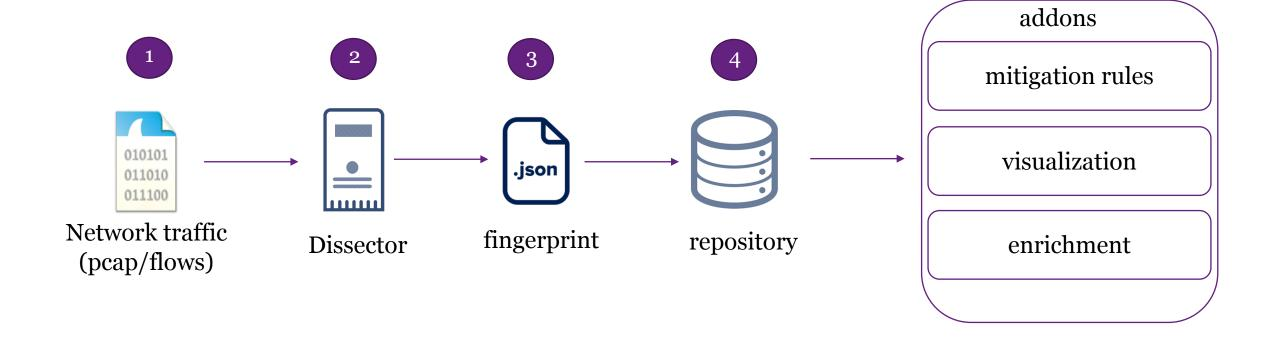
 Continuous and automatic sharing of "DDoS fingerprints" buys providers time (proactive)

 Extends DDoS protection services that critical service providers use and does not replace them





DDoS Clearing House pipeline





Technical progress: DISSECTOR

- Current version
 - 1. Infer attack targets
 - 2. Cluster attack characteristics
 - 3. Fingerprint evaluation
 - 4. Upload to the central repository
 - 5. Documentation

```
<snip>
  "ip_proto": [
    17
  "highest_protocol": [
    "DNS"
  "dns_qry_name": [
    "anonsc.com"
  "eth_type": [
    "0x00000800"
  "frame len": [
    397
  "srcport": [
    53
  "fragmentation": [
   true
  "amplifiers": [
    "109.93.47.83",
  "start_time": "2020-08-08 21:36:23"
</snip>
```



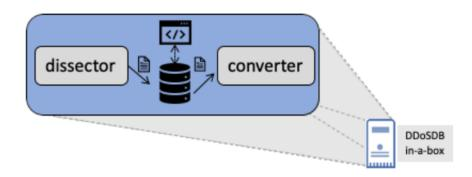


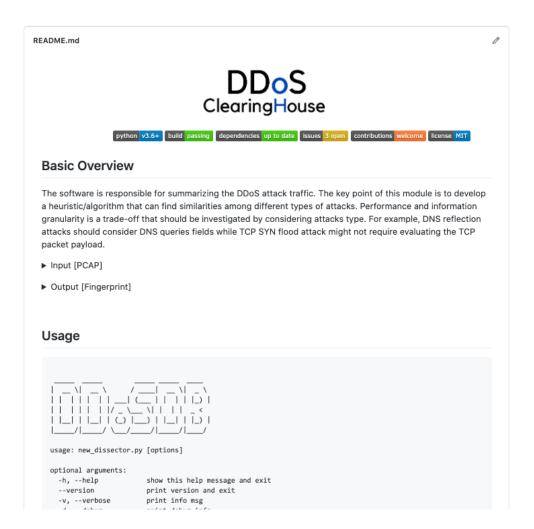
How can I test the software?

First steps:

- 1. Download the Virtual Machine
- DOWNLOAD !
- 2. Run the Virtual Machine using the software Virtual Box
- 3. Connect to the IP using your browser: http://IP/
- 4. Generate fingerprints using Dissector
- 5. List the fingerprints generated on Web Interface

https://github.com/ddos-clearing-house/dddosdb-in-a-box








FAQ

- Can I use the software without sharing my pcaps?
- Can I share anonymized pcaps?
- Can I help you to code the software?

https://github.com/ddos-clearing-house





RDoS extortion campaign

```
# Based on FBI Flash Report MU-000132-DD
df_length = (df.groupby(['srcport'])['udp_length'].max()).reset_index()
if (len(df_length.udp_length>468)):
    label.append("UDP_SUSPECT_LENGTH")
my_dict = {
    1121: 'Memcached',
    1194: 'OpenVPN',-
    123: 'NTP',
    1434: 'SQL server'.
    1718: 'H323'.
    1900: 'SSDP',-
    20800: 'Game Server'.
    25: 'SMTP'.
    27015: 'Game Server',
    30718: 'IoT Lantronix',
    3074: 'Game Server',
    3283: 'Apple Remote Desktop',
    33848: 'Jenkins Server'.
    3702: 'WSD - Web Services Discovery'.-
    37810: 'DVR DHCPDiscover',
    47808: 'BACnet',-
    5683: 'CoAP'.
```



28 AUG 2020

Alert Number

MU-000132-DD

WE NEED YOUR HELP!

If you find any of these indicators on your networks, or have related information, please contact

FBI CYWATCH immediately.

The following information is being provided by the FBI, with no guarantees or warranties, for potential use at the sole discretion of recipients in order to protect against cyber threats. This data is provided to help cyber security professionals and system administrators guard against the persistent malicious actions of cyber actors. This FLASH was coordinated with DHS/CISA and US Treasury.

This FLASH has been released TLP: GREEN: The information in this product is useful for the awareness of all participating organizations within their sector or community, but should not be shared via publicly accessible channels.

Cyber Criminals Claiming to be Fancy Bear **Conduct Ransom Denial of Service Attacks Against Financial Institutions, Other Industries** Worldwide

Summary



Summary

- New software dissector: new clusterization method and functions to evaluate fingerprint matching rate
- Improvements on the repository (DDoSDB). Remco did a great job and now we have a summarization page and other visualization enhancements
- We are tagging some attacks (amplification, fragmentation, etc)
- New DDosDB-in-a-box with auto-update function (for software components)
- We are writing a blog post to publicize our last achievements
- Everything is already on our public repository (Github)







SIDN and SURF were partly funded by the European Union's Horizon 2020 Research and Innovation program under Grant Agreement No 830927. Project website: https://www.concordia-h2020.eu/

